

Scorpion V-link II Cable Manual

v1.0

USB Adapter Installation

Before you start, install the Driver software for the CH341 USB-Serial hardware. If you have not downloaded the software it can be found here:

http://www.scorpionsystem.com/files/download/CH341SER.zip

When you have installed the software drivers, insert the CH341 USB-Serial adapter into a free USB Port, the Driver should now load correctly.

It if does not find the drivers for some reason, please re-run the driver installation.

Running the Program

When you start this program for the first time you are shown this question box.

Device Driver Inst	ali / Uninstali
Select INF File :	CH341SER.INF
INSTALL	WCH.CN USB-SERIAL CH340 11/04/2011, 3.3.2011.11
UNINSTALL	
HELP	

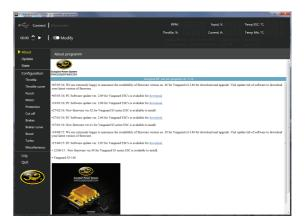
Please press the install button to proceed the installation.

After the installation is done, you are able to connect the CH341 USB-Serial adapter to our program with our device such as Commander V series ESC, Tribunus series ESC, Vanguard serial ESC ... etc.

Click connection button to connect the ESC to the program.

Connection 💽 Reload 📳 Sa		txport (i) About 🛃 Load log 🕲 Import log 🕞 Export log
VA*	Name	
te 15	Device mode	VEAR PED
HROTTLE RPM IC	BEC voltage	6.1 V
	Rotation	CW
APPA POV/LR 15 APPA 0.0 0.0 L 0.0 V 4 0.0 C Scopia Participant 1 1 VI 1204 1 1 Nr: Result 1 1	Communication protocol	Roopd

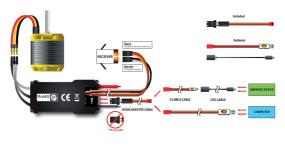
Click connect button to link up the ESC with the program.



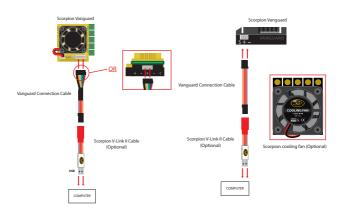
The Power System of Champions!!



Scorpion Tribunus 06-120A-SBEC



** Please update to the latest firmware before you use this ESC.



The Power System of Champions!!